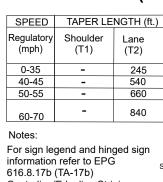
616.8.35d (TA-35d) Right Edgeline Striping on Divided Highways - MT



Centerline/Edgeline Striping on Two-Lane Highways - MT.

All signs shall have Fluorescent Orange Retroreflective sheeting.

- Wet paint signs are installed to indicate the side in which the pavement marking material is being applied.
- (2) Rear Advance Warning Truck is positioned at the no track point of the pavement marking material, or vertical or horizontal curves that restrict sight distance, or spacing shown
- (3) The Light Bar may be used and the Emergency Alert lights should be used on the Rear Advanced Warning Truck. If used, the rear facing amber/white Light Bar is installed on top of the

vehicle and the Emergency Alert lights are installed below the flashing arrow panel.

(4) Shoulder Advance Warning Truck is positioned at the minimum spacing as shown. The spacing may vary due to vertical or horizontal curves that restrict sight distance or locations where the shoulder is restricted (gore areas, guardrail, etc.) and the vehicle must wait to move to another location. If queuing of vehicles occurs, the Shoulder Advance Warning Truck should be position upstream of the end of the queue.

For additional guidance on review EPG 616.8.35 Mobile Operation on Divided or Multi-Lane Undivided Highways - MT

For additional guidance on Truck/Trailer Mounted Attenuators (TMA) see EPG 612 Impact Attenuators.

If law enforcement (LE) is used, the LE vehicle should either be:

1) Upstream 400 - 1000 ft of the Shoulder Advanced Warning Truck on the shoulder or,

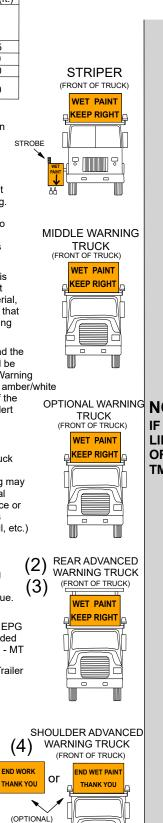
2) Downstream at least 400-ft of the Rear Advanced Warning Truck in the closed lane.

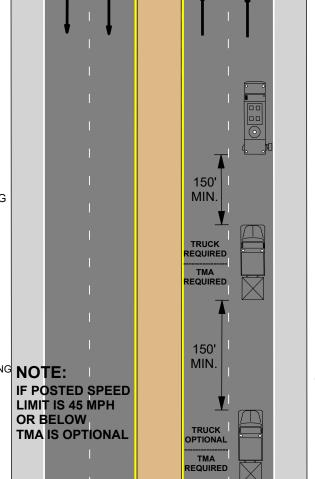










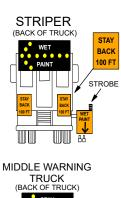


150'

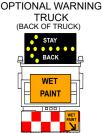
MIN.

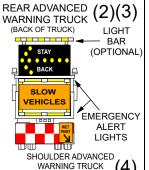
TRUCK REQUIRED

TMA REQUIRED











TA-35d 11/18

T2

TRUCK

REQUIRED

TMA

OPTIONAL