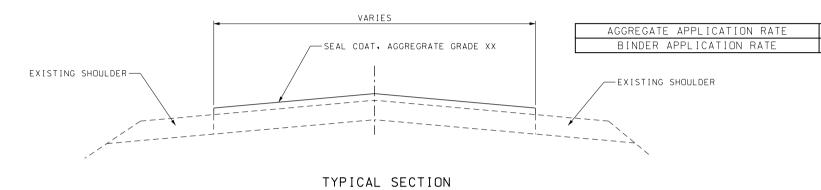
DESIGN DESIGNATION A.A.D.T - XXXX = XXXX V = XX M.P.H	MISSOURI HIGHWAYS AND TRANSPORTATION COMMISSION PLANS FOR PROPOSED STATE HIGHWAY	DESCRIP TITLE SHE TYPICAL S OUANTITIE TRAFFIC C
		BEGINNING END OF PRO APPARENT L EQUATIONS

TOTAL CORF NET LENGTH STATE LENG

							_	
INDEX OF SHEETS	S					HOUL	D	ND DATED.
CRIPTION	SHEET NUMBER	N	Α	CER CER DCUM	IFI		j	ELECTRONICALLY SEALED AND DATED
	1							CALLY
CAL SECTIONS (TS) (1 SHEET)			3/	te pr 137	20	18		<b>FRONI</b>
IC CONTROL (TC)(4 SHEETS)	4-7					state MO eet ni		ELEC
			.51810	COU		1		BEEN
				JOB	N0.			IT HAS
				NTRA				SHEET
				RIDG				THIS SH
						J.		ON TH
		NO						IS PRESENT
		DESCRIPTION						SEAL
		DESC						IFA
		DATE						
		TION				0110L	636)	
		TRANSPORTATION				105 WEST CAPITOL JEFFERSON CITY, M0 65102	-888-275-6	
			NOI			10 ERSDN	DOT (1	
LENGTH OF PROJE		MISSOURI HIGHWAYS AND	IMI SS	⊢		JEFFI	SK –MD	
NING OF PROJECT F PROJECT		ΗWAY	CON	Q	3		388-A	
ENT LENGTH	MILES	НIС		$\int_{\Omega}$	$ \downarrow$	肑	÷ -	
IONS AND EXCEPTIONS:		OUR I	$\left[\right]$	Σ				
		MISS		_				
		-	-					
ENGTH OF PROJECT LENGTH								
SEAL_COAT_01_Title_05_20	)17.dan 1:57	:20	РМ		3/1	3/20		RE V.
SLAL_COAT_UT_THE_UD_ZU	777.ugii 1577	٠zu	i≞iVI		J7	שוע ונ	S O	



STRIPING TO BE COMPLETED BY OTHERS. NOTIFY ENGINEER TWO WEEKS PRIOR TO PROJECT COMPLETION

THIS MEDIA SHOULD NOT BE CONSIDERED A CERTIFIED DOCUMENT."	57:4		NOT FOL OV			
IS MEDIA SHOULD BE CONSIDERED DOCUMENT." DATE PREPARED 3/13/2018 UTE STATE MO COUNTY JOB NO. CONTRACT ID. PROJECT NO. BRIDGE NO. CONTRACT ID. PROJECT NO. CONTRACT ID. PROJECT NO. CONTRACT ID. PROJECT NO. CONTRACT ID. CONTRACT ID. CONT	46 F	MISSOURI HIGHWAYS AND IRANSPORIATION DATE COMMISSION	VESCHIFIUN		RO	
DIA SHOULD ONSIDERED IFFIED WENT. " REPARED / 2018 STATE MO SHEET NO. CCT NO. GE NO. I-988-212-9839 SHEET NO. CCT NO. GE NO. I-988-212-9839 I-988-11 I-988-212-9839 I-988-11 I-988-212-9839 I-988-11 I-988-212-9839 I-988-11 I-988-212-9839 I-988-11 I-988-212-9839 I-988-11	M	MODAT		CONTR PROJE	3/13 JTE RICT COL	BE C
	3/13			ACT I	/ 201 SHE	ONSID TIFIE
1-888-ASK-MODOT (1-888-275-6636)	3/20	JEFFERSON CITY, MO 65102		).	18 tate MO et no	ERED D
	ے انھا 18	1-888-ASK-MODOT (1-888-275-6636)	IE A CEAL IS DDECENT	ON TUIS SUEET IT L	UNC DEEN ELECTRONICA	V CEALED AN

ХХ	LBS/YD²
ΧХ	GAL/YD <sup>2</sup>

# TYPICAL SECTION SHEET 1 OF 1

SEAL\_COAT\_02\_Typical\_05\_2017.dgn 1:5/:46 PM 3/13/2018

			CONSTRU	CTION SIGN	ING
SIGN NO•	SIGN	SIZE (in.)	AREA QTY. (ft. <sup>2</sup> )	TOTAL AREA (ft.²)	DESCRIPTION
2 **	WO20-1	48 × 48	16.00 X	XXX	ROAD WORK AHEAD
(7)	WO20-4	48 × 48	16.00 X	xx.xx	ONE LANE ROAD AHEAD
8	W020-7a	48 × 48	16.00 X	xx.xx	FLAGGER (SYMBOL) WITH FLAGS
1)*	GO20-1	60 × 24	10.00 2	20	ROAD WORK NEXT XX MILES (1) 2-XX MILES
26	GO20-2	48 × 24	8.00 2	16	END ROAD WORK
35	WO8-12	48 × 48	16.00 X	XX.XX	NO CENTER LINE
53	G020-4	36 × 18	4.5 X	XX.XX	PILOT CAR FOLLOW ME
36)	W08-7A	36 × 36	9.00 X	XX.XX	FRESH OIL LOOSE GRAVEL <del>***</del>
58	G020-4A	42 × 30	8.75 X	XX.XX	PLEASE WAIT FOR PILOT CAR
(11)	WO3-4	48 × 48	16.00 4	×ו××	BE PREPARED TO STOP
59	CONST-8	48 × 36	12.00 2	24	WORK ZONE NO PHONE ZONE
56	CONST-7	48 × 24	8.00 2	16	RATE OUR WORK ZONE
616-10 CONSTR	.05 UCTION SIGN	NS TOTAL		xxx.xx	NOTE:

ITEM NO.	QTY.	DESCRIPTION
616-10.25	10	CHANNELIZERS (TRIM-LINE)
612-30.00A	Х	TRUCK OR TRAILER MOUNTED ATTENUATOR (TM.

	FLAG	ASSEMBLIES
	QUANTITY EACH	REMARKS
TOTAL		

MOBILIZ	ATION
1 LUMF	SUM

\* IF LESS THAN TWO (2) MILES, DELETE SIGN NO. 1.

- \*\* ADDITIONAL SIGN NO. 2 USED AS SHOWN ON TRAFFIC CONTROL SHEET 4 OF 4 AND AS DIRECTED BY ENGINEER.
- \*\*\*\* FRESH OIL/LOOSE GRAVEL SIGN SHALL BE PLACED AT THE START OF THE PROJECT. SIGNS SHOULD ALSO BE INSTALLED WITHIN 150 FT. AFTER THE INTERSECTION OF A STATE ROUTE. ADDITION SIGNS MAY BE INSTALLED WITHIN 150 FT. AFTER OTHER INTERSECTIONS, AS DIRECTED BY ENGINEER.

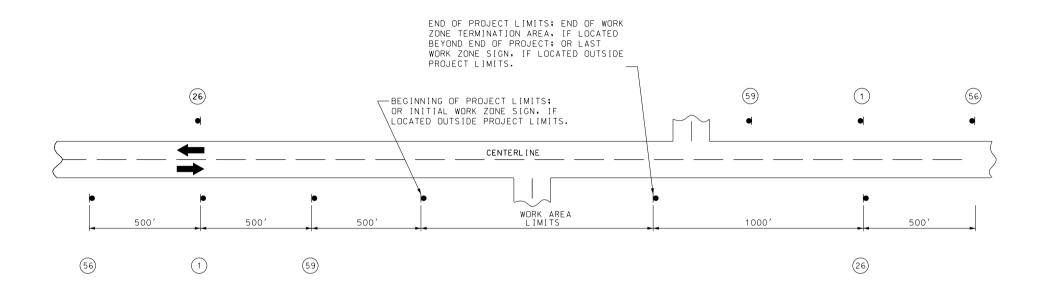
LOG N	1ILE	LOG	MILE	CENTERL INE	EDGELINE	REMARKS
				EACH	EACH	
		SUB <sup>-</sup>	FOTAL			
		-	TOTAL			

REFER TO STANDARD PLAN 616.10 AND 903.03 FOR SIGN AND SIGN MOUNTING REQUIREMENTS.

			SE	EAL COAT QUANTIT	IES	
LOG MILE	LOG MILE	NET LENGTH	AVERAGE WIDTH	SEAL COAT, AGGREGATE GRADE _	EMULSIFIED ASPHALT SEAL COAT	REMARKS
		MILES	FEET	SY	GAL	
			TOTALS			

( TMA )	NOT BE CLAR A CER DOCUM	REPARED /2018 STATE MO SHEET NO. NO. CT ID. CT NO. CT NO. INTY NO. CT ID. CT NO. INTY NO. CT ID. CT 10. INTY NO. INTY	IF A SEAL IS PRESENT ON THIS SHEET IT HAS BEEN ELECTRONICALLY SEALED AND DATED.
IARY OF QUANTITIES SHEET 1 OF 1	COMMISSION COMMISSION	105 JEFFERSON C 1-888-ASK-MODOT (1-	REV.

SEAL\_COAT\_03\_Quantities\_05\_2017.dgn 1:58:13 PM 3/13/2018

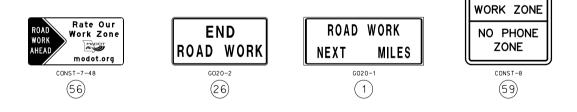


### NOTES:

SIGN (1) AND (26) ARE ONLY USED ON PROJECT LENGTHS 2 MILES OR GREATER.

PROVIDE SIGNS IN EACH DIRECTION ON TWO-WAY HIGHWAY.

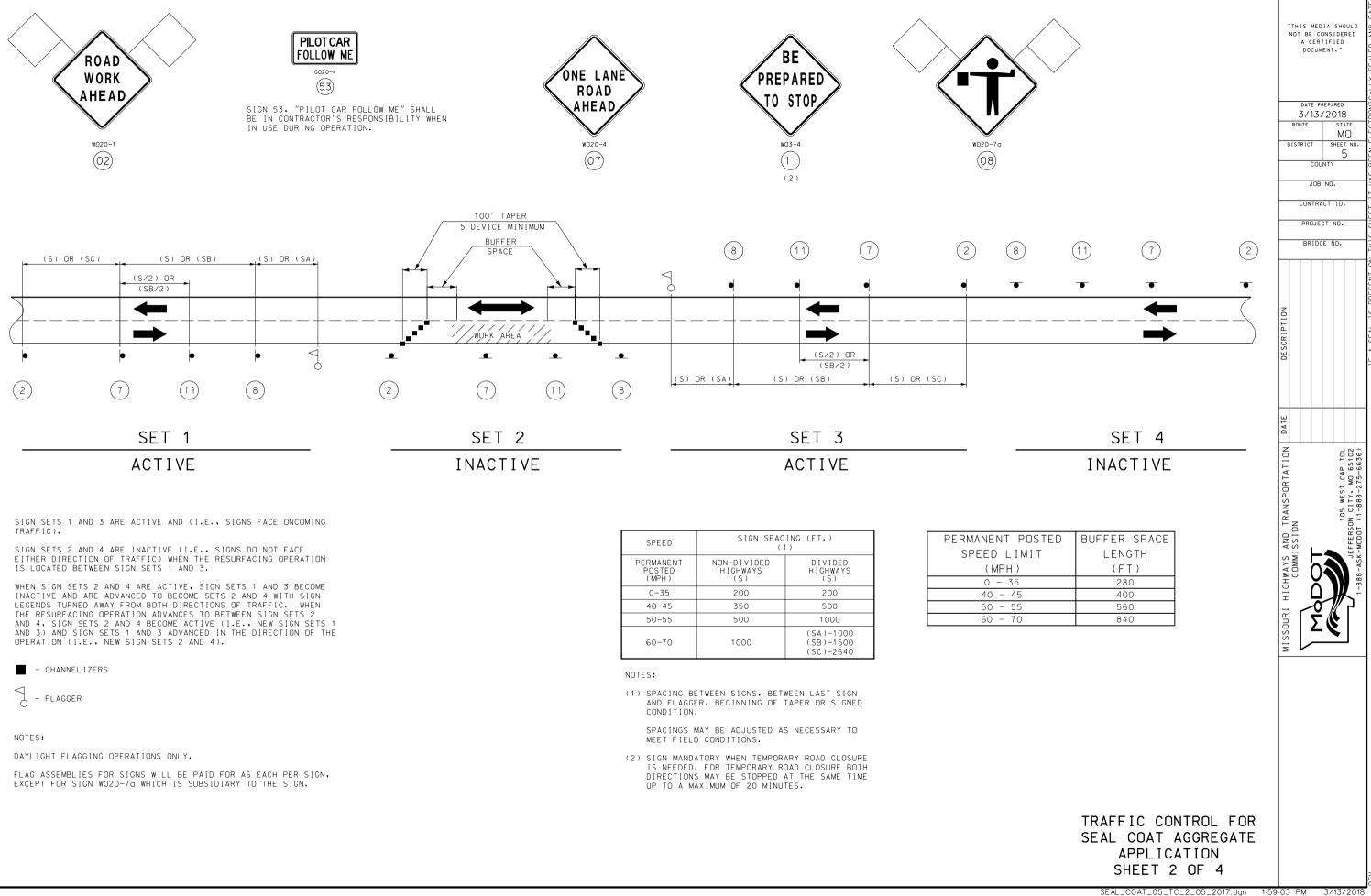
DISTANCE MAY BE ADJUSTED ACCORDING TO FIELD CONDITIONS.



		ері 13,		018 sт.			CEAL TO DEFINIT ON THIS CHEET IT HAS DEEM FLEXINGALINE VIEW FREE AND DATED
C			NO	HEE 4	т NI 4		
		<u>IDC</u>					LUUUUIIE NO E
DESCRIPTION							1 1 1 1 1 1 1 1 1 1 1 1 1 1 1 1 1 1 1 1
MISSOURI HIGHWAYS AND TRANSPORTATION   DATE	COMMISSION	MoDOT		105 WEST CAPITOL	JEFFERSON CITY, MO 65102	1-888-ASK-MODOT (1-888-275-6636)	

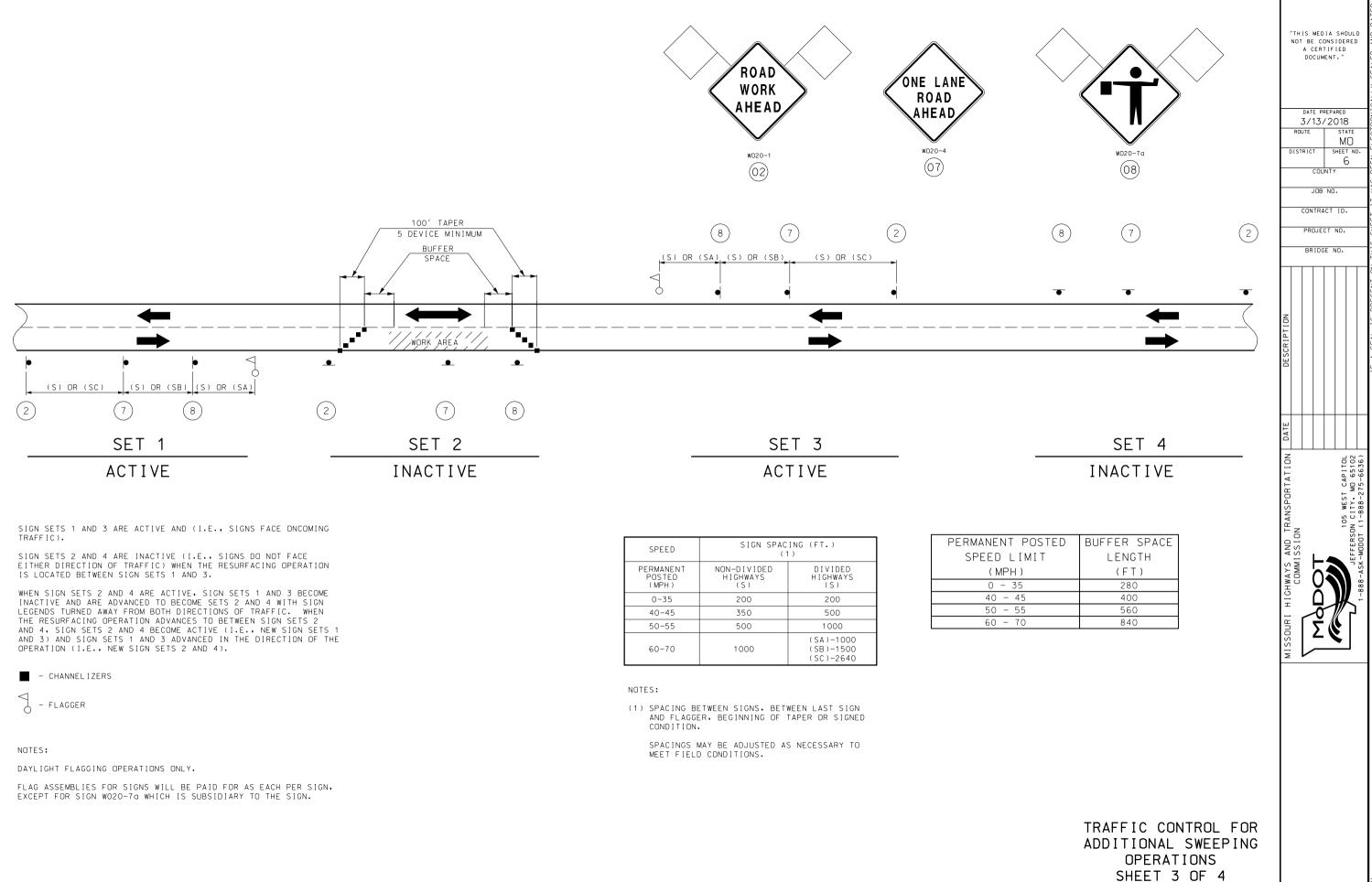
## TRAFFIC CONTROL SHEET 1 OF 4

SEAL\_COAT\_04\_TC\_1\_05\_2017.dgn 1:58:39 PM 3/13/20



SPEED	SIGN SPAC (1	
PERMANENT POSTED (MPH)	NON-DIVIDED HIGHWAYS (S)	DIVIDED HIGHWAYS (S)
0-35	200	200
40-45	350	500
50-55	500	1000
60-70	1000	(SA)-1000 (SB)-1500 (SC)-2640

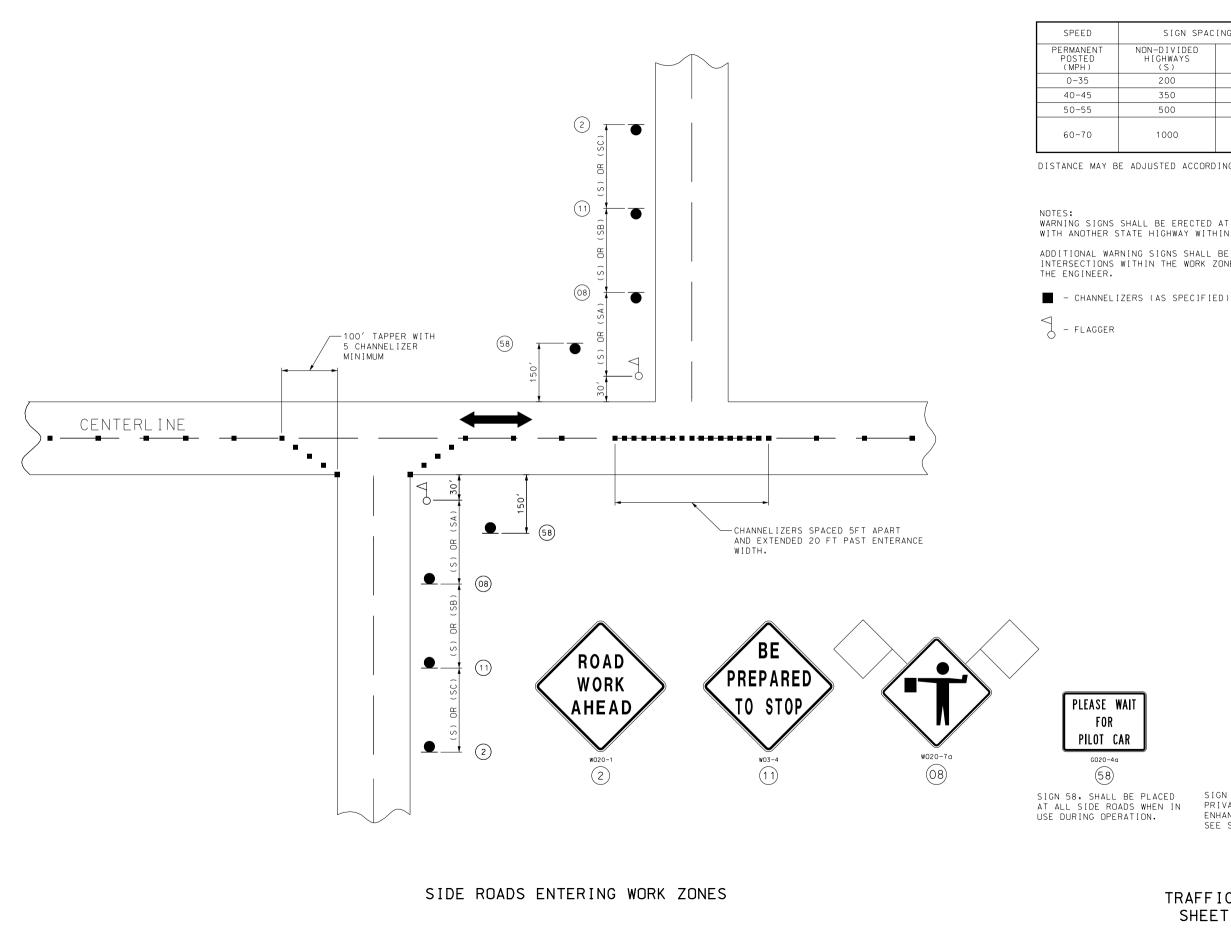
PERMANENT POSTED	B
SPEED LIMIT	
(MPH)	
0 - 35	
40 - 45	
50 - 55	
60 - 70	



SPEED	SIGN SPAC (1	
PERMANENT POSTED (MPH)	NON-DIVIDED HIGHWAYS (S)	DIVIDED HIGHWAYS (S)
0-35	200	200
40-45	350	500
50-55	500	1000
60-70	1000	(SA)-1000 (SB)-1500 (SC)-2640

PERMANENT POSTED	E
SPEED LIMIT	
(MPH)	
0 - 35	
40 - 45	
50 - 55	
60 - 70	

59:33 PM 3/13/20 FAL COAT '.dgn



SIGN SPAC	ING (FT.)
DIVIDED GHWAYS (S)	DIVIDED HIGHWAYS (S)
200	200
350	500
500	1000
000	(SA)-1000 (SB)-1500 (SC)-2640

DISTANCE MAY BE ADJUSTED ACCORDING TO FIELD CONDITIONS.

WARNING SIGNS SHALL BE ERECTED AT EACH INTERSECTION WITH ANOTHER STATE HIGHWAY WITHIN THE WORK ZONE.

ADDITIONAL WARNING SIGNS SHALL BE ERECTED AT OTHER INTERSECTIONS WITHIN THE WORK ZONE, AS DIRECTED BY



SPECIAL 60

SIGN 60, TO BE USED IN PRIVATE DRIVEWAYS TO ENHANCE WORK ZONE SIGNING. SEE SPECIAL PROVISIONS.

## TRAFFIC CONTROL SHEET 4 OF 4

"THIS MEDIA SHOULD NOT BE CONSIDERED A CERTIFIED DOCUMENT." DATE PREPARED 3/13/2018 ROUTE STATE MO SHEET NO. DISTRICT COUNTY JOB NO. CONTRACT ID. PROJECT NO. BRIDGE NO. ST CAPITOL • MO 65102 -275-6636) GHWAYS AND TRANSPORTATION COMMISSION WE ST 105 DN C]